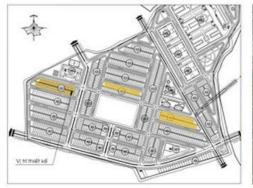
SAMPLE TOWNHOUSE LAYOUT

CĂN MẪU TOWNHOUSE MIDDLE

CĂN MẪU TOWNHOUSE KHU KL22 KL22.Lô 1-27, KL2.Lô 30-54





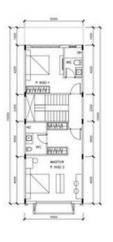


Vị TRÍ XÂY DỰNG PC.MẬT ĐỰNG TRƯỚC MẶT CÁT DỘC



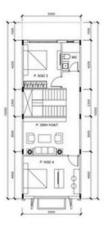


CONSTRUCTION AREA: 66 m2 YARD AREA: 9 m2



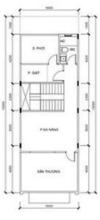
MẶT BẰNG TẦNG 2

CONSTRUCTION AREA: 66 m2 BALCONY AREA: 3m2



MẠT BẮNG TẦNG 3

CONSTRUCTION AREA: 66 m2 BALCONY AREA: 2m2



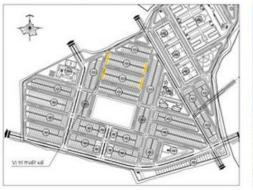
MẠT BẰNG TẦNG 4

CONSTRUCTION AREA: 66 m2 BALCONY AREA: 2m2

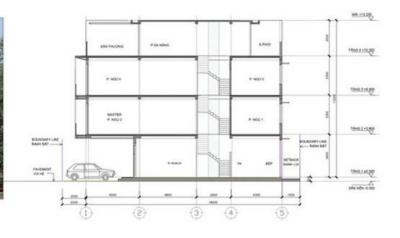
SAMPLE TOWNHOUSE LAYOUT

CĂN MẪU TOWNHOUSE MIDDLE

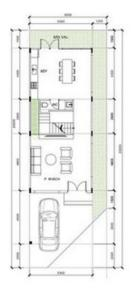
CĂN MĂU TOWNHOUSE KHU KL17, KL16 KL16.Lô 1,27,28,54 KL17.Lô 1,27,28,54






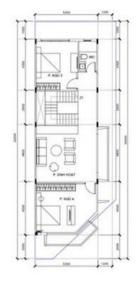


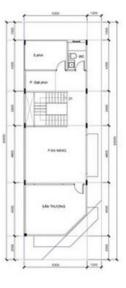
Vị TRÍ XÂY DỰNG PC.MẬT ĐỨNG TRƯỚC MẬT CẮT DỌC











MẠT BẮNG TẦNG 1

CONSTRUCTION AREA: 64.7m2 YARD AND GARDEN: 52.8m2

MẶT BẰNG TÀNG 2

CONSTRUCTION AREA: 83.7m2 BALCONY AREA: 12m2

MẬT BẰNG TẦNG 3

CONSTRUCTION AREA: 83.7m2 BALCONY AREA: 8m2

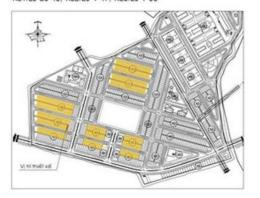
MẠT BẰNG TẦNG 4

CONSTRUCTION AREA: 83.7m2

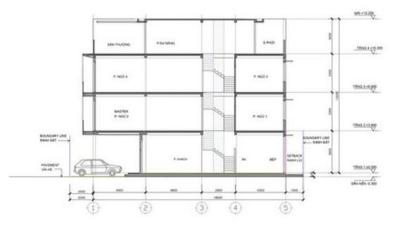
SAMPLE TOWNHOUSE LAYOUT

CĂN MẪU TOWNHOUSE MIDDLE

CĂN MĂU TOWNHOUSE KHU KL1, KL2, KL3 KL1.Lô 26-45, KL2.Lô 1-47, KL3.Lô 1-53





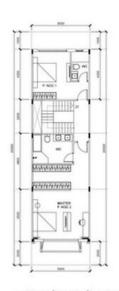


Vị TRÍ XÂY DỰNG PC.MẬT ĐỨNG TRƯỚC MẬT CẮT DỌC





CONSTRUCTION AREA: 62.5m2 YARD AREA: 37.5m2




MẶT BẰNG TẦNG 2

CONSTRUCTION AREA: 80m2 BALCONY AREA: 3m2



MẶT BẰNG TẦNG 3

CONSTRUCTION AREA: 80m2 BALCONY AREA: 2m2



MẶT BẰNG TẦNG 4

CONSTRUCTION AREA: 80m2 BALCONY AREA: 2m2

SAMPLE GROUND FLOOR LAYOUT - TOWNHOUSE

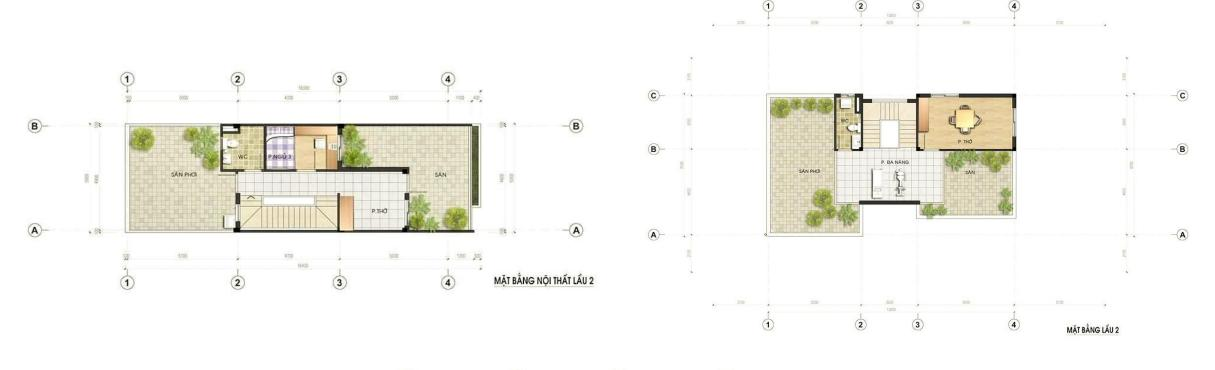




SAMPLE 1ST FLOOR LAYOUT - TOWNHOUSE

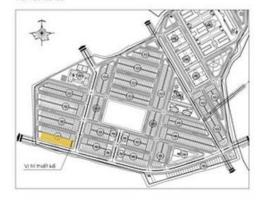


SAMPLE 2ND FLOOR LAYOUT - TOWNHOUSE

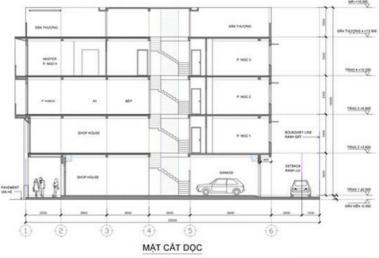




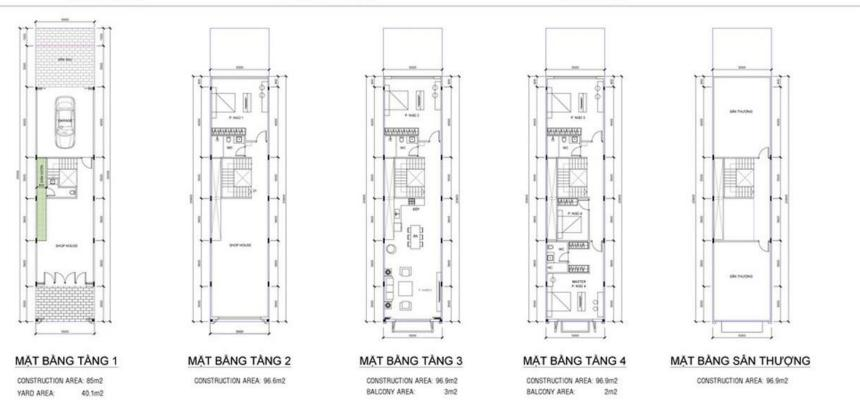
CĂN MẪU SHOPHOUSE MIDDLE CĂN MẪU SHOPHOUSE KHU KL1 KL1.L6 02-23





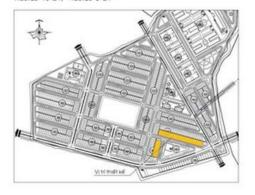


VỊ TRÍ XÂY DỰNG PC.MẬT ĐỰNG TRƯỚC MẠT CẮT ĐỘC



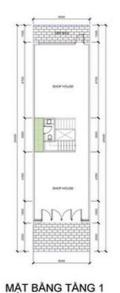
CĂN MẪU SHOPHOUSE MIDDLE

CĂN MẪU SHOPHOUSE KHU KL8, KL9 KL8.Lô 16-24, KL8.Lô 3-24



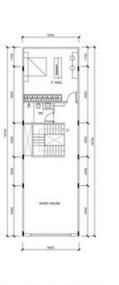



V) TRÍ XÂY DỰNG PC.MẬT ĐỨNG TRƯỚC MẬT CẮT ĐỘC

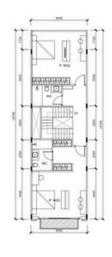


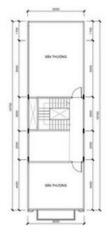
CONSTRUCTION AREA: 80m2

YARD AREA:









MẬT BẮNG TẦNG 2 CONSTRUCTION AREA: 79.7m2

MAT BANG TANG 3

CONSTRUCTION AREA: 79.7m2

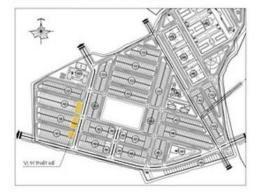
BALCONY AREA: 3 m2

MĂT BẮNG TẮNG 4 CONSTRUCTION AREA: 79.7m2 BALCONY AREA: 3 m2

MĂT BẮNG SÂN THƯỢNG CONSTRUCTION AREA: 79.7m2

CĂN MẪU SHOPHOUSE MIDDLE CĂN MẪU SHOPHOUSE KHU KL1, KL2, KL3

CĂN MẪU SHOPHOUSE KHU KL1, KL2, KL3 KL1.Lô 47-Lô 49, KL2.Lô 49-Lô 54, KL3.Lô 55-Lô 60



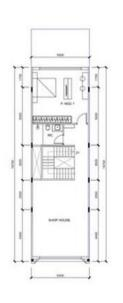
Min fraçons

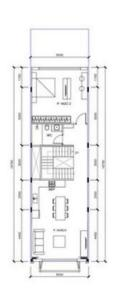
Min f

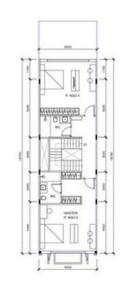
Vị TRÍ XÂY DỰNG


PC.MAT ĐỰNG TRƯỚC











MẠT BẰNG TẦNG 1

CONSTRUCTION AREA: 75m2 YARD AREA: 25m2

MẬT BẮNG TẮNG 2 CONSTRUCTION AREA: 79.9m2

79.9m2 MAT BANG
CONSTRUCTION A
BALCONY AREA:

MẬT BẰNG TẦNG 3

CONSTRUCTION AREA: 79.9m2

MAT BANG TANG 4

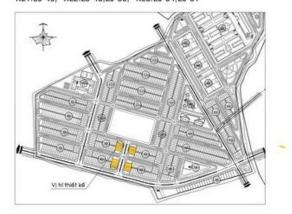
CONSTRUCTION AREA: 79.9m2

BALCONY AREA: 2m2

MẠT BẰNG TẦNG THƯỢNG

CONSTRUCTION AREA: 79.9m2

CĂN MẪU SHOPHOUSE CORNER CĂN MẪU SHOPHOUSE KHU KL1, KL2, KL3 KL1.Lô 46, KL2.Lô 48,Lô 55, KL3.Lô 54,Lô 61



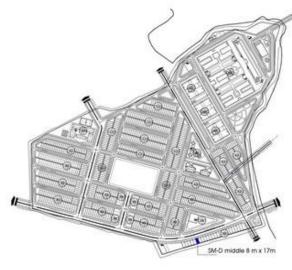
VI TRÍ XÂY DỰNG



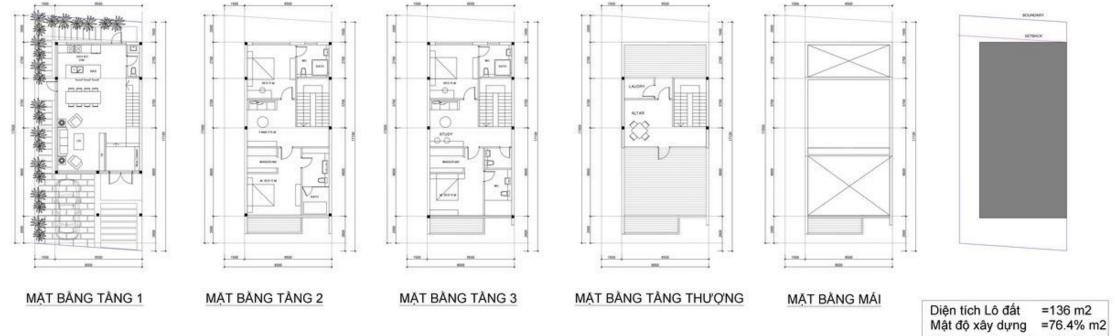
SAMPLE SEMI-DETACH VILASS LAYOUT

CĂN MẪU SEMI-DETACH MIDDLE 8m x 17m





Diện tích xây dựng =103.9 m2



SAMPLE SEMI-DETACH VILASS LAYOUT

CĂN MẪU SEMI-DETACH CORNER 8.5m x 18.5-19.5m

